
1. Go to www.mypaymentsplus.com:

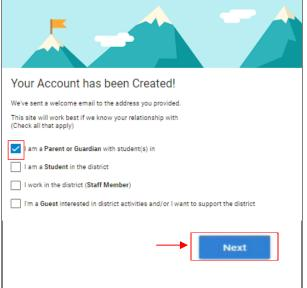
✓ click on "Register Now"

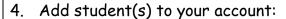


2. Create your profile:

- ✓ Select "GA" as your state and "Gwinnett County Public Schools" as your institution in the dropdown. Enter your first and last name (You will add students at a later step.)
- ✓ Enter an active e-mail address. It's important to enter a correct address so that you can receive e-mail reminders, username/password information, and payment confirmations
- ✓ Create a password
 - Write down your email and password. You will need them to sign onto MyPaymentPlus.
- ✓ Click Register
- 3. Choose your relationship:
 - ✓ Parent or Guardian
 - ✓ Click Next







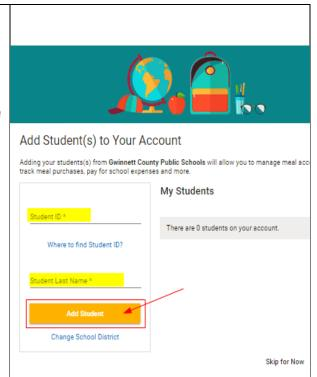
- ✓ Enter your child's student ID number and last name
- If your child's last name has a suffix, please keep this in mind when entering the last name. Ex. "Smith Jr." "Smith IV" "Smith-Arnold"
- ✓ Then Click "Add Students"

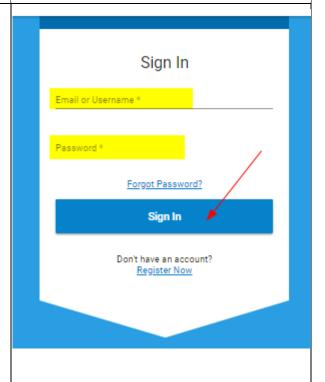


- If you wish to add another student, repeat step again.
- ✓ When done adding student(s), please click
 "Done"



- Your registration is complete!
 - ✓ You may now go back to the home page, enter your username and password to begin using MyPaymentsPlus.





For video link go to https://vimeo.com/345028817 to see a brief tutorial with this instructions